

Journal of **Ayurveda and Integrated Medical Sciences**

www.jaims.in



Not o

ISSN: 2456-3110 ORIGINAL ARTICLE Sep-Oct 2017

Antimicrobial activity of *Abhraka Bhasma* prepared with *Gomutra*, for evaluation of its broad spectrum activity

Reshma Begum, Vijaykumar B. Chavadi.

¹Post Graduate Scholar, ²Associate Professor, Dept. of Rasashastra & Bhaishajya Kalpana., B.V.V.S. Ayurvedic Medical College & Hospital, Bagalkot, Karnataka, India.

ABSTRACT

The utility of Ayurvedic science is to maintain the health and cure the diseases of patient. *Rasaushadis* are unique formulations, which are easily administered, assimilated and absorbed in the body and quick in action. Harmful micro-organisms are the world's major causes of morbidity and mortality. Thus, in such instance *Abhraka Bhasma* and *Gomutra* both explained as "*Krimihara"* in classical texts. To ensure their property present study has been conducted.

Key words: Abhraka Bhasma, Gomutra, Antimicrobial activity.

INTRODUCTION

Infection and immunity involve interaction between the body (host) and the infecting organisms. These micro-organisms cause plenty of infectious diseases in human beings.^[1]

To overcome such conditions, many antibiotics and antifungal are heavily prescribing by medical practitioners, these may cause many hazards to the body such as, nausea, vomiting, gastric irritation, metallic taste, destruction of gastric flora and anaphylactic reactions causing even death. [2]

Antimicrobial agents are among the most commonly used and misused of all drugs. The inevitable consequence of the widespread use of antimicrobial agents has been the emergence of antibiotic-resistant

Address for correspondence:

Dr. Reshma Begum

Post Graduate Scholar, Dept. of Rasashastra & Bhaishajya Kalpana, B.V.V.S. Ayurvedic Medical College & Hospital, Bagalkot, Karnataka, India.

E-mail: reshma.resh017@gmail.com

Submission Date: 25/08/2017 Accepted Date: 8/10/2017

Access this article online

Quick Response Code

Website: www.jaims.in

DOI: 10.21760/jaims.v2i05.10254

pathogens, fueling an ever-increasing need for new drugs.

However, the pace of antimicrobial drug development has slowed dramatically, with only a handful of new agents, few of which are novel, being introduced into clinical practice each year.

It is moral responsibility of an Ayurvedic scholar to search for an ideal remedy from the treasures of the therapeutics, in our classics Rasa Ratna Samuchhaya, Rasa Kamadhenu and Bhava Prakasha Nighantu we do find Abhraka as Krimihara, also Rasatarnginikara explained about 60 drugs in Maraka Gana for Abhraka Bhasma, where Gomutra is one among them.

So, both *Abhraka* and *Gomutra*^[3-6] act as *Krimihara*.^[7-10] When *Abhraka Bhasma* prepared with *Gomutra* as *Maraka Dravya*, the *Krimihara* property will be enhanced.

MATERIALS AND METHODS

To evaluate the Antimicrobial activity of *Abhraka bhasma*, following materials are used.

Materials

A) Drugs

- 1. Abhraka Bhasma
- 2. Ciprofloxacin
- 3. Clotrimazole

ISSN: 2456-3110

ORIGINAL ARTICLE

Sep-Oct 2017

B) Micro-organisms

Bacteria

Fungi

- a) Staphylococcus aureus
- a) Candida albicans
- b) Staphylococcus albus
- b) Candida tropicalis
- c) Pseudomonas auregenosa
- d) Escherichia coli

METHODS

Antimicrobial activity is a technique in which response of an organism to a particular antimicrobial agent can be established. Many methods are employed for evaluation of antimicrobial activity of a drug. In the present study cup plate method was selected. It is simple and relatively inexpensive which makes it still the method of choice for the average laboratory.

Two gram +ve (Staphylococcus Aureus, Staphylococcus Albus), Two gram –ve (Escherichia Coli, Pseudomonas Aeruginosa) bacteria and two fungi (Candida albicans, Candida tropicalis) were selected for the study. Because these microorganisms occur in large number in most natural environments.

These are the major causative factors for many infectious diseases like respiratory tract infection, fever, diarrhoea, dysentery, skin disorders etc.

Each kind of micro-organism has specific growth requirements; most of the microbes can be grown in culture medium in the laboratory. In the present study Nutrient broth is chosen as a culture media for bacteria and Potato dextrose agar media for fungai. These two are the basic media for cultivation of respective organisms.

Growth of organism was confirmed by turbidity of the media.

Agar universally used as a solidifying agent, is common for bacteria and fungi, which has not been replaced by any other agent from 100 years.

RESULTS

Organism	CT (DMSO)	CF (100 mcg)	CM (100 mcg)	AB (100 mcg)	AB (200 mcg)
Staphyloc	01	25		18	20
occus					

Aureus							
Staphyloc	01	18		16	25		
occus							
Albus							
Escherichi	01	25		18	22		
a							
Coli							
Pseudomo	01	30		05	06		
nas							
Aeruginos							
a							
Candida	00		10	03	05		
Albicans							
Candida	00		30	05	08		
Tropicalis							
CT Control CE Cinnefference CNA Clateirennels AD Abbusto							

CT - Control, CF - Ciprofloxacin, CM - Clotrimazole, AB - Abhraka Bhasma.

Shows zone of inhibition (in mm) of Control (DMSO), Ciprofloxacin and Clotrimazole in comparison with sample *Abhraka Bhasma*.

Note:

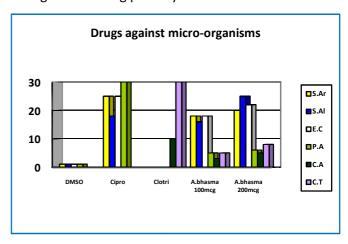
DMSO = Dimethyle Sulfoxide,

Resistant: 15 mm OR less

Intermediate: 16 mm - 20 mm

Sensitive: 21 mm OR more

From the results, the bacteria Staphylococcus albus shown more sensitivity than that of Ciproloxacin and Escherichia coli has shown sensitivity, Staphylococcus aureus- intermediate and Pseudomonas auregenosa shown resistant against 200mcg potency Abhraka Bhasma.



ISSN: 2456-3110

ORIGINAL ARTICLE

Sep-Oct 2017

- The bacteria Staphylococcus aureus, Staphylococcus albus and Escherichia coli have shown - intermediate sensitivity and Pseudomonas auregenosa shown resistant against 100mcg potency Abhraka Bhasma.
- The Fungi Candida albicans and Candida tropicalis both have shown resistant against 100mcg potency Abhraka Bhasma and 200mcg potency Abhraka Bhasma.
- Variations in the response of the micro-organisms may be due to the % of trial drug diffusion, which is much necessary to exhibit the drug action is questionable. It is clear that Abhraka Bhasma has shown good results against bacteria except Pseudomonas auregenosa.
- Abhraka Bhasma has not shown antifungal activity, but has a definite comparable antibacterial activity thus Abhraka Bhasma can be our answer to the antibiotics in the management of infectious conditions.

DISCUSSION

By considering all the *Gunakarmas* of the trial drug, one can assess that both *Abhraka* and *Gomutra* acts as *Krimihara*. When *Abhraka Bhasma* prepared with *Gomutra* as *Maraka Dravya*, the *Krimihara* property will be enhanced, the hypothesis claims. Keeping all the mentioned points in the view it has been decided to take up a work on Antimicrobial acctivity of *Abhraka Bhasma* prepared with *Gomutra*, for evaluation of its broad spectrum activity.

CONCLUSION

Abhraka Bhasma has been mentioned as Sarva Vyadhihara describing its broad-spectrum therapeutic uses. It is concluded that Abhraka Bhasma has shown good results against bacteria except Pseudomonas auregenosa and has not shown antifungal activity, but has a definite comparable antibacterial activity. Thus Abhraka Bhasma can be our answer to the antibiotics in the management of infectious conditions.

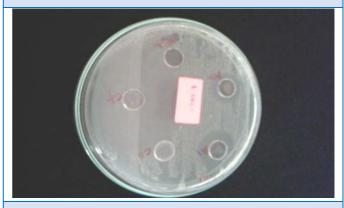
Photos showing suspension of Ciprofloxacin, Clotrimazole and *Abhraka Bhasma* in DMSO solution.



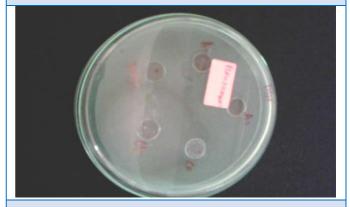
Photograph 1: Staphylococcus Aureus



Photograph 2: Staphylococcus Albus



Photograph 3: Escherichia Coli



Photograph 4: Pseudomonas Aeruginosa

ISSN: 2456-3110

SSM MARKETS COMMANDER COMM

Photograph 5: Candida Albicans



Photograph 6: Candida Tropicalis

REFERENCES

- Dr. R. Ananthanarayan and Dr. C.K Jayram Paniker, "Text book of microbiology", chapter 09, edited by Dr. C.K Jayaram Paniker, orient Longman pvt.ltd, Reprinted 2003,Page no-132.
- Harsha Mohan "Text book of Pathology", Chapter 06, Jaypeebrothers medical publishers pvt.ltd, New Delhi 2002,Page no-162.
- Dr. Krishnachandra Chunekar, "Bhavaprakash nighantu", chapter- Dhatwadi varga, shloka 124-125, Editor Sri Gangasahaya pandeya, reprint 2002, Chaukhambha Bharati Academy, Varanasi, Page no-617-618.
- Vagbhata Acharykruta, "Rasaratna samucchaya", 2nd chapter, shloka-05, edited by Indradev tripathi, 2nd

ORIGINAL ARTICLE

Sep-Oct 2017

- edition, published by Chaukhambha Sanskrit bhavan, Varanasi ,2003, Page no-14.
- Acharya Shree Gulraj Sharma Mishra Kruta "Raskamadhenu" 35th chapter, shloka-20-25, edited by Vd. Santoshkumar Sharma, 2nd edition, Choukambha Orintalia, Varanasi, 2003, Page no-86-87.
- Pt. Brahma Shankar Mishra, "Raendra sara sangraha", 2nd chapter, shloka-04-06, 8th edition, Chaukambha Amarabharati prakashan, Varanasi 1981, Page no-279-280.
- Shree Lalachandra shastri Vaidhya, "Asthanga Sangraha", 6th chapter, shloka-141-143, edited by Vd. Ranajitray Desai, 2nd edition, Baidhyanath Ayurveda Bhavan.ltd-1981, Page no-261.
- Pt. Kashinath Sharma, "Charaka Samhita" chapter 01, shloka 92-101, edited by Dr. Gangasahay Pandeya, 8th edition, chaukambha Sanskrit bhavan, Varanasi 2004, Page no-35.
- Dr. Krishnachandra Chunekar, "Bhavaprakash nighantu", chapter- Mootra varga, shloka 01-06, Editor Sri Gangasahaya pandeya, reprint 2002, Chaukhambha Bharati Academy, Varanasi, Page no-778.
- Kaviraaj Ambikadutta Shastri, "Sushruta Samhita Sutrasthana" chapter-Mootra varga, Shloka-217, Edited wth Ayrveda tatva sampadika, reprint edition, Chaukambha Sanskrit sansthan, Varanasi 2005, Page no-186.

How to cite this article: Reshma Begum, Vijaykumar B. Chavadi. Antimicrobial activity of Abhraka Bhasma prepared with Gomutra, for evaluation of its broad spectrum activity. J Ayurveda Integr Med Sci 2017;5:55-58.

http://dx.doi.org/10.21760/jaims.v2i05.10254

Source of Support: Nil, **Conflict of Interest:** None declared.